Tapwell

LES071 Washbasin mixer

LES071 Chrome

Article Number

LES071 Chrome - 4230101

Basin faucet. To be combined with pop up waste. \rightarrow



Our wash basin taps combines advanced technology, exquisite design, and top-notch performance to offer you the ultimate bathroom upgrade. With its sleek and modern appearance, it effortlessly enhances the visual appeal of your wash basin, becoming a focal point that exudes elegance and sophistication in a range of different finishes.

Tapwell

Cleaning

Wipe the surface with a soft cloth and lukewarm water and possibly with soap solution. Avoid alkaline, acid-liming or abrasive cleaners.

Brass is a material that over time gets a beautiful patina but can be polished with brass polish. Copper also gets patina but should not be polished. The other shiny surfaces retain their luster.

Decalcification

Aerators and shower handles should be regularly decalcified by placing them in a vinegar bath for a couple of hours. Should limescale stains occur, use eucalyptus oil and a soft cloth.

Lubrication

Lubricate only with silicone grease.

Maintenance

Visit our YouTube channel \rightarrow where there are instructional videos for changing the ceramic cartridge, changing aerators and more.

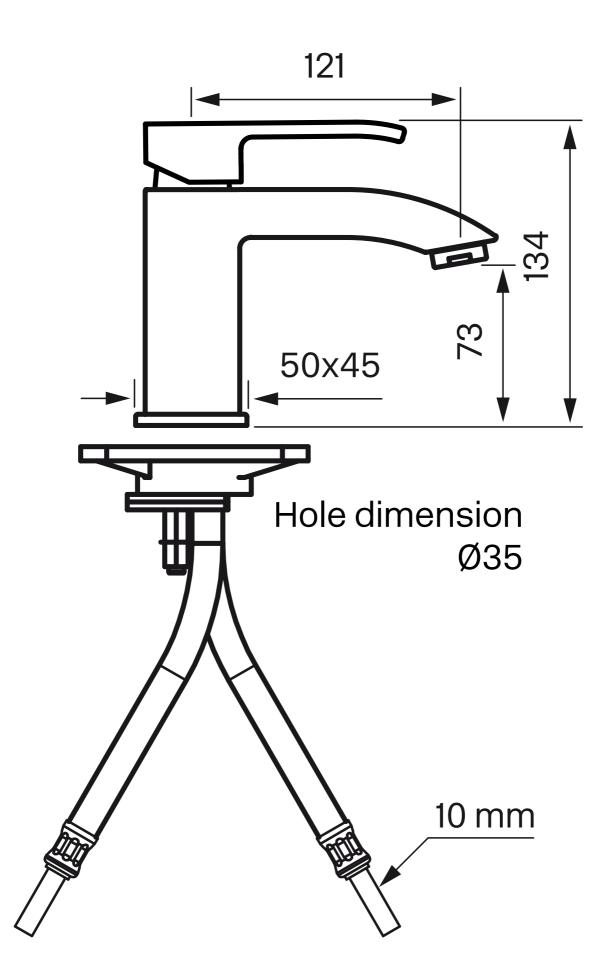
Specifications

Connection inlet - Flexible hose with 3/8" nut Number of grips - One grip Number of outgoing connections - 1 Dimension inlet - 10 mm alt. 3/8" Flow class - Z Sound class - Grupp II, <=30 dB(A) Length protrusion outlet head - 121 mm Max flow - 0,26

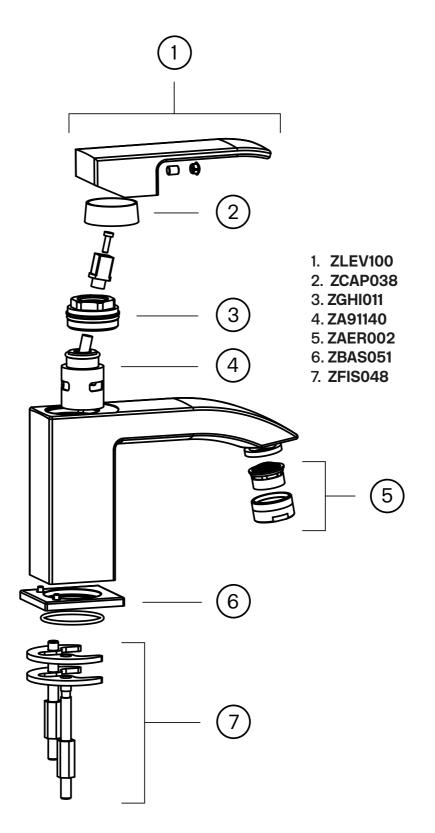
Dimensions/Weight

Package - Depth - 430 mm Package - Width - 210 mm Package - Height - 80 mm Package - Weight - 1,60 kg Package - Volume - 0,01 m³ Building height underneath outlet - 73 mm Product - Width - 45 mm Product - Depth - 146 mm Product - Height - 134 mm Total building height - 134 mm

Tapwell Drawing - PDF

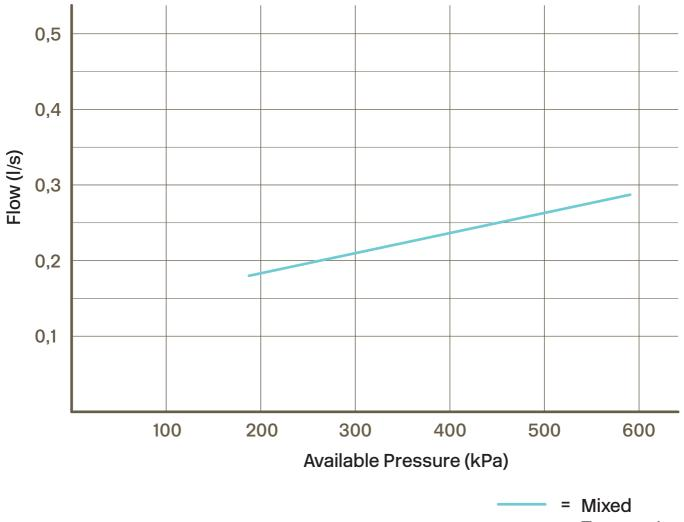


Tapwell Exploded View



Tapwell

Pressure drop diagram



Temperature